

Originator: Unicredit Leasing S.p.A.



Locat SV S.r.I. - Serie 2-2008

INVESTORS' REPORT

(Euro)

EURO 2,300,500,000 Class A Series 2-2008 Asset-Backed Floating Rate Notes due 2035 Issue Price: 100% EURO 295,954,676 Class B Series 2-2008 Asset-Backed Variable Return Notes due 2035 Issue Price: 100%

Investors' Report Date

16/09/2009

Quarterly Collection Period:

02/06/2010 02/09/2010

Interest Period:

14/06/2010 13/09/2010

Interest Payment Date:

13/09/2010

This report is freely available on our web site: http://www.securitisation-services.com

This Investors Report is based in particular on the Quarterly Servicer's Report and on the Quarterly Payments Report.

Calculations here contained are made in accordance with the criteria described in the Transaction Documents.

Terms and expressions used in this Investors Report have the respective meanings given to them in the Transaction Documents.

All historical data are available on the web site www.securitisation-services.com.

1. Description of the Notes

Issuer: LOCAT SV S.R.L.
Issue Date: 20 November 2008

Lead Managers:Bayerische Hypo-Und Vereinsbank AG; London BranchArrangers:Bayerische Hypo-Und Vereinsbank AG, London branch

The Notes:

Series	Class A Notes	Class B Notes
Original Balance	2,300,500,000.00	295,954,676.00
Currency	Euro	Euro
Final Maturity Date	2035	2035
Listing	ISE	
ISIN code	IT0004432941	IT0004432933
Common code	40032029	
Clearing	MT	MT
Principal Payments	Step-up Date	14 June 2010
Indexation	3 month Eurbor	3 month Eurbor
Spread	0.80%	2.00%
Spread after Step-up	1.20%	8.50%
Rating S&P's (Initial)	A+	
Rating S&P's (Current)	AAA	

^{*} On 22 May 2009 Standard & Poor's upgraded the Class A Notes from A+ to AAA

Underlying assets for the Notes: Lease receivables

Originator and Servicer: Unicredit Leasing S.p.A.

Interest Payment Dates:

means (i) prior the service of a Trigger Notice, the 12th day of December 2008 and, thereafter, the 12th day of March, June, September and December of each year, or if such date is not a Business Day, the immediately following Business Day; and (ii) follo

Interest Period: means each period from (and including) an Interest Payment Date to (but excluding) the next following Interest Payment Date, provided that the first Interest Period (the Initial Interest Period) shall begin on (and include) the Issue Date and end on (but

Interest calculation: ACTUAL/360

Computation Agent: Securitisation Services S.p.A.

Corporate Servicer: UniCredit Credit Management Bank S.p.A.

Principal Paying Agent and Account

Bank:

BNP Paribas Securities Services Milan Branch

Cash Manager: BNP PARIBAS Asset Management Società di Gestione del Risparmio S.p.A.

Representative of the Noteholders: Securitisation Services S.p.A. **Hedging Counterparty:** UniCredito Italiano S.p.A.

Quotaholder: SVM Securitisation Vehicles Management S.r.l.

Subordinated Loan Provider: Unicredit Leasing S.p.A.

2. The Notes

Amounts in Euro BEFORE PAYMENTS **AMOUNTS ACCRUED PAYMENTS** AFTER PAYMENTS Accrual Outstanding Accrual Accrued Principal Interest Outstanding **Unpaid Interest Principal Due** Period **Unpaid Interest** Principal Interest Rate Interest **Payments Payments** Principal (days) INTEREST PERIOD INTEREST **PAYMENT** (ISIN Class A From То DATE code IT0004432941) 2,239,018,677.40 144,264,355.00 1.92% 91 10,855,384.50 144,264,355.00 10,855,384.50 2,094,754,322.40 (ISIN Class B code IT0004432933) 14/06/2010 13/09/2010 13/09/2010 295,954,676.00 13,650,301.08 9.22% 91 6,896,056.35 295,954,676.00 20,546,357.43 INTEREST PERIOD **INTEREST PAYMENT** (ISIN Class A From DATE code IT0004432941) 2,300,500,000.00 61,481,322.60 1.85% 94 11,118,699.92 61,481,322.60 11,118,699.92 2,239,018,677.40 Class B (ISIN code IT0004432933) 12/03/2010 14/06/2010 14/06/2010 6.578.677.84 9.15% 295.954.676.00 94 7,071,623.24 295.954.676.00 13,650,301.08 INTEREST PERIOD **INTEREST PAYMENT** Class A (ISIN То From DATE code IT0004432941) 2,300,500,000.00 1.51% 88 8,513,894.89 8,513,894.89 2,300,500,000.00 Class B (ISIN code IT0004432933) 14/12/2009 12/03/2010 12/03/2010 1,963,429.09 295,954,676.00 4,615,248.75 2.71% 295,954,676.00 6,578,677.84

Prepared by Securitisation Services S.p.A.

Page 4

Pool Factor

	Original Outstanding Principal	Principal Payments	Outstanding Principal after payments	Current pool factor
	(A)	(B)	(C)	(D)=(C)/(A)
Class A				a

INTEREST PERIOD		INTEREST
From	То	PAYMENT DATE
14/06/2010	13/09/2010	13/09/2010



- 4					
	Class A				
	(ISIN code IT0004432941)	2,300,500,000.00	144,264,355.00	2,094,754,322.40	91.05648%
	Class B				
	(ISIN code IT0004432933)	295.954.676.00	-	295.954.676.00	100.00000%

INTERES	T PERIOD	INTEREST
From To		PAYMENT DATE
12/03/2010	14/06/2010	14/06/2010



Class A				
(ISIN code IT0004432941)	2,300,500,000.00	61,481,322.60	2,239,018,677.40	97.32748%
Class B				
(ISIN code IT0004432933)	295,954,676.00	-	295,954,676.00	100.00000%

INTEREST PERIOD		INTEREST	
From	То	PAYMENT DATE	
14/12/2009	12/03/2010	12/03/2010	



Class A				
(ISIN code IT0004432941)	2,300,500,000.00	-	2,300,500,000.00	100.00000%
Class B				
(ISIN code IT0004432933)	295,954,676.00	-	295,954,676.00	100.00000%

3. Collections

		RELEVANT	1st PRECEDING	2nd PRECEDING
		COLLECTION PERIOD	COLLECTION PERIOD	COLLECTION PERIOD
		02/06/2010 - 02/09/2010	02/03/2010 - 02/06/2010	02/12/2009 - 02/03/2010
1	Principal Instalments	106,170,807.54	104,673,354.63	99,265,625.62
2.	Interest Instalments	39,622,495.84	39,285,996.77	39,909,563.79
3.	Positive Adjustment (Accrued and paid to the SPV)	1,519,575.03	1,619,066.87	1,708,396.06
4.	Negative Adjustment (Accrued and paid to the Lessees)	- 13,229,416.18	- 13,790,517.29	- 11,637,794.41
5.	Agreed Prepayments (Principal)	13,008,788.60	9,474,011.52	4,230,679.83
6.	Agreed Prepayments (Interest)	642,911.87	686,241.73	197,546.38
7.	Recovery Amounts	1,862,215.18	6,079,313.67	1,289,572.18
8.	Insurance refunding (Principal)	849,763.23	551,050.72	511,329.24
9.	Insurance refunding (Interest)	41,489.96	31,585.64	37,168.25
10.	Late charges	80,600.36	81,559.02	84,730.83
11.	Billed Residual Collected Amounts	28,172,017.25	28,589,417.18	24,986,515.67
12.	Other	-	-	-
13.	Receivables purchased by the Seller (principal)	-	-	-
14.	Receivables purchased by the Seller (interest)	-	-	-
	TOTAL COLLECTED	178,741,248.68	177,281,080.46	160,583,333.44

4. Issuer Interest Available Funds - Revolving Period

	RELEVANT COLLECTION	1st PRECEDING	2nd PRECEDING
	PERIOD	COLLECTION PERIOD	COLLECTION PERIOD
	02/12/2009 - 02/03/2010	02/09/2009 - 02/12/2009	02/06/2009 - 02/09/2009
(A) Interest Collections (*)	26,792,724.61	30,299,610.90	33,997,879.76
(B) Billed Residual Collected Amounts	26,861,635.48	24,986,515.67	28,015,608.92
(C) Amounts received from the Hedging Counterparty	1,498,863.89	1,849,012.24	3,292,773.04
(D) All amounts received from any party to a Transaction Document	-	-	-
Amounts standing to the credit of the DSR Account and of the Adjustment Reserve			
(E) Account	38,477,171.67	37,658,600.18	36,705,227.49
(F) Interest on Cash Accounts and on Eligible Investments	228,684.38	275,462.11	390,719.81
Any Issuer Princ. Available Funds or Available Red. Funds which have been applied as			
(G) Issuer Int. Available Funds	-	-	-
(H) Recovery Amounts	21,858,315.72	1,289,572.18	1,063,294.44
(I) Cash Reserve Available Amount	-	-	-
(J) Reserve Excess Amount (if any) on such Interest Payment Date	-	-	-
(K) Other amounts received under the Transaction Documents	-	-	-
(L) = SUM[(A);(K)] ISSUER INTEREST AVAILABLE FUNDS	115,717,395.75	96,358,773.28	103,465,503.46
(M) Billed Residual Collected Amounts paid on the preceding Settlement Dates	26,861,635.48	24,040,196.78	25,531,109.81
(N) Retention Amount	-	-	-
(L) - (M) - (N) RESIDUAL ISSUER INTEREST AVAILABLE FUNDS	88,855,760.27	72,318,576.49	77,934,393.65

^(*) This amount escludes the Accrued Interest as at the relevant Valuation Date, which is part of the Purchase Price.

5. Priority of Payments - Interest - Revolving Period

	COLLECTION PERIOD 12/03/2010	COLLECTION PERIOD 14/12/2009	COLLECTION PERIOD 14/09/2009
(A) RESIDUAL ISSUER INTEREST AVAILABLE FUNDS	88,855,760.27	72,318,576.49	77934393.65
(B) Fees and expenses (C) Amount due to the Hedging Counterparty (D) Net Adjustment Reserve Amount (E) Interest on Class A Series 2-2008 Notes	131,702.69 7,686,417.16 4,008,187.81 8,513,894.89	106,889.24 8,736,049.98 3,969,671.67 9,176,311.08	125,004.03 9,513,725.12 3,151,100.18 12,512,291.69
(F)=(A) - sum ((B);(E)) RESIDUAL AMOUNTS	68,515,557.71	50,329,654.52	52632272.63
(G) Payment to the Debt Service Reserve Account (H) Principal Deficency Amount (I)=(F) - (G) - (H) RESIDUAL IIAF	34,507,500.00 27,083,273.34 6,924,784.38	34,507,500.00 15,822,154.52	34,507,500.00 17,178,453.74 946318.8873
(I)=(F) · (G) · (H) RESIDUAL IIAF	0,924,764.36	•	940310.0073
(J) Shortfall in the required Cash Reserve Amount (K) Principal Integration Amount (*) (L) Any hedging termination payments (M) Any indemnity due to the Lead Manager (N) Billed Residual Uncollected Amounts (O) Any indemnity payable under the Transaction Documents (P) Interest on the Subordinated Loan (Q) Principal on the Subordinated Loan (R) Class B Base Interest (S) Class B Additional Remuneration (T) = (I)-sum[(J);(S)] Residual Amount to the Issuer Int. Av. Funds (on the next IPD)	5,365,883.20 - 1,558,901.18 - -		946,318.89

^(*) to the extent that the Cumulative Default Ratio has been higher than the relevant Cumulative Dafult Trigger Ratio

6. Issuer Principal Available Funds - Revolving Period

		RELEVANT	1st PRECEDING	2nd PRECEDING
		COLLECTION PERIOD	COLLECTION PERIOD	COLLECTION PERIOD
		02/12/2009 - 02/03/2010	02/09/2009 - 02/12/2009	02/06/2009 - 02/09/2009
(A)	Principal Collections (*)	115,121,607.99	104,007,634.69	120,225,589.73
(B)	Principal Integration Amount		-	-
(C)	Principal Deficiency Amounts	27,083,273.34	15,822,154.52	17,178,453.74
(D)	Debt Service Reserve Released Amount			-
(E)	After redemption of the Senior Notes, the Cash Reserve Excess Amount (if any)		-	-
(F)	Payments under item Third of Condition 4.1.2(A) and item Fifth of Condition 4.1.2(B)	107,957.28	1,520.52	115.60
(G)	After Trigger: The Cash Reserve Account	-	-	-
(E) OUNE(A) (E)	ICCUED DRINGIDAL AVAILADI E FUNDO	440 240 020 04	440 024 200 72	427 404 450 07
(F) = SUM[(A);(E)]	ISSUER PRINCIPAL AVAILABLE FUNDS	142,312,838.61	119,831,309.73	137,404,159.07
(G)	Debt Service Reserve Amount (only on the first two Settlement Date) (**)	-	-	-
(H)	Subsequent Porfolios purchased on the preceding Settlement Dates	120,773,778.13	96,561,301.55	110,792,201.38
(F)-(G)-(H)	RESIDUAL ISSUER PRINCIPAL AVAILABLE FUNDS	21,539,060.48	23,270,008.18	26,611,957.69

^(*) This amount includes the Accrued Interest as at the relevant Valuation Date, which is part of the Purchase Price.

^(**) Or on the first Interest Payment Date, if not already credited on the immediately preceding Settlement Date

7. Priority of Payments - Issuer Principal Available Funds - Revolving Period

RELEVANT

21,539,060.44

0.04

Amounts in Euro

26,610,437.17

1,520.52

2nd PRECEDING

INTEREST

PAYMENT DATE	PAYMENT DATE	PAYMENT DATE
12/03/2010	14/12/2009	14/09/2009
21,539,060.48	23,270,008.18	26,611,957.69
 -	-	

1st PRECEDING

23,162,050.90

107,957.28

(*)	If not already	credited on	the immediately	y preceding	Settlement Dates

Purchase Price Adjustment

Residual amount to the Payments Account

Subsequent Portfolio (**)

RESIDUAL ISSUER PRINCIPAL AVAILABLE FUNDS

(B)

(C)

(D)

To apply to the Issuer Interest Available Funds, items First through Fifth

Payment to the Debt Service Reserve Account (only on the first IPD) (*)

Prepared by Securitisation Services S.p.A. Page 10

^(**) To the extent not already paid on the previous Settlement Dates or Interest Payment Dates). Pursuant to clause 5.2 of the Master Receivables Purchase Agreement the Originator is entitled to set off the Subsequent Portfolio APP at the Settlement Dates. Provided that such right has been exercised, the positive difference, if any, between the Subsequent Portfolio APP and the amounts set off is paid at the relevant Interest Payment Date.

8. Issuer Interest Available Funds - Amortisation Period

		RELEVANT COLLECTION	1st PRECEDING	2nd PRECEDING
		PERIOD	COLLECTION PERIOD	COLLECTION PERIOD
		02/06/2010 - 02/09/2010	02/03/2010 - 02/06/2010	
(A)	Interest Collections (*)	28,677,656.88	27,913,932.74	
(B)	Billed Residual Collected Amounts	28,172,017.25	28,589,417.18	
(C)	Amounts received from the Hedging Counterparty	1,370,038.73	1,386,269.46	
(D)	All amounts received from any party to a Transaction Document	-	-	
	Amounts standing to the credit of the DSR Account and of the Adjustment Reserve			
(E)	Account	38,656,771.08	38,515,687.81	
(F)	Interest on Cash Accounts and on Eligible Investments	383,780.82	237,931.68	
	Any Issuer Princ. Available Funds or Available Red. Funds which have been applied as			
(G)	Issuer Int. Available Funds	-	-	
(H)	Recovery Amounts	1,862,215.18	6,079,313.67	
(I)	Cash Reserve Available Amount	9,010,054.24	122,554.89	
(J)	Reserve Excess Amount (if any) on such Interest Payment Date	-	-	
(K)	Other amounts received under the Transaction Documents	-	-	
(L) = SUM[(A);(K)])] ISSUER INTEREST AVAILABLE FUNDS	108,132,534.18	102,845,107.43	
(M)	Billed Residual Collected Amounts paid on the preceding Settlement Dates	28,172,017.25	23,223,533.98	
(N)	Retention Amount	-	-	
(L) - (M) - (N)	RESIDUAL ISSUER INTEREST AVAILABLE FUNDS	79,960,516.93	79,621,573.45	

^(*) This amount escludes the Accrued Interest as at the relevant Valuation Date, which is part of the Purchase Price.

9. Priority of Payments - Interest - Amortisation Period

		RELEVANT INTEREST PAYMENT DATE 13/09/2010	1st PRECEDING INTEREST PAYMENT DATE 14/06/2010	2nd PRECEDING INTEREST PAYMENT DATE
(A)	RESIDUAL ISSUER INTEREST AVAILABLE FUNDS	79,960,516.93	79621573.45	
(B) (C) (D) (E)	Fees and expenses Amount due to the Hedging Counterparty Net Adjustment Reserve Amount Interest on Class A Series 2-2008 Notes	115,265.32 6,956,506.06 4,213,176.46 10,855,384.50	129,480.00 7,770,918.53 4,149,271.08 11,118,699.92	
(F)=(A) - sum ((B);(E))	RESIDUAL AMOUNTS	57,820,184.60	56453203.92	
(G) (H) (l)	Payment to the Debt Service Reserve Account Debt Service Reserve Released Amount to the Issuer Princ. Av. Funds Principal Deficency Amount	33,585,280.16 922,219.84 23,312,684.60	34,507,500.00 - 21,945,703.92	
(J)=(F) - (G) - (H) - (I)	RESIDUAL IIAF	•	0	
(K) (L) (M) (N) (O) (P) (Q) (R) (S)	Shortfall in the required Cash Reserve Amount Principal Integration Amount (*) Any indemnity due to the Lead Manager Any hedging termination payments Billed Residual Uncollected Amounts Any indemnity payable under the Transaction Documents Interest on the Subordinated Loan Principal on the Subordinated Loan Class B Base Interest Class B Additional Remuneration		- - - - - - - - - - - - - - - - - - -	
(U) = (J)-sum[(J);(S)]	Residual Amount to the Issuer Int. Av. Funds (on the next IPD)	-	-	

^(*) to the extent that the Cumulative Default Ratio has been higher than the relevant Cumulative Dafult Trigger Ratio

10. Available Redemption Funds- Amortisation Period

				Amounts in Euro
		RELEVANT COLLECTION PERIOD 13/09/2010	1st PRECEDING COLLECTION PERIOD 14/06/2010	2nd PRECEDING COLLECTION PERIOD
(A)	Principal Collections (*)	120,029,359.37	114,698,416.87	
(B)	Principal Integration Amount		-	
(C)	Principal Deficiency Amounts	23,312,684.60	21945703.92	
(D)	Debt Service Reserve Released Amount	922,219.84	0	
(E)	After redemption of the Senior Notes, the Cash Reserve Excess Amount (if any)	-	0	
(F)	Payments under item Third of Condition 4.1.2(A) and Fifth of Condition 4.1.2(B)	425.53	0.040000051	
(G)	After Trigger: The cash reserve Account	-	0	
(H)	Subsequent Porfolios purchased on the preceding Settlement Dates	-	75,162,372.70	
(H) = SUM[(A);(G)]	AVAILABLE REDEMPTION FUNDS	144,264,689.34	61481748.13	

^(*) This amount includes the Accrued Interest as at the relevant Valuation Date, which is part of the Purchase Price.

Prepared by Securitisation Services S.p.A. Page 13

11. Priority of Payments - Principal - Amortisation Period

RELEVANT INTEREST PAYMENT DATE

13/09/2010

144,264,689.34

1st PRECEDING INTEREST PAYMENT DATE

11/06/2010

2nd PRECEDING INTEREST PAYMENT DATE

14/06/2010

14/06/2010

AVAILABLE REDEMPTION FUNDS	144,264,689.34	61481748.13	
(A) To apply to the Issuer Interest Available Funds, items First through Fifth	<u> </u>		
(B) All amounts of principal due and payable in respect of Class A Series 2-2008 Notes	144,264,355.00	61,481,322.60	
(C) Purchase Price Adjustment	-	-	
(D) Any Purchase Price due but not already paid on the preceding Interest Payment Dates or Settlement Dates	-	-	
(E) Limited Recourse Loan	-	-	
(F) Principal due on to the Subordinated Loan Provider	-	-	
(G) All amounts of principal due and payable in respect of Class B Notes (*)	-	-	
(H) Residual amount to the IIAFs, except for the residual amount due to the rounding of the principal payments on the Notes	334.34	425.53	

^(*) Up to Euro 30.000 and, on the Final Maturity Date, all amounts due and payable, if any, on the Class D Notes.

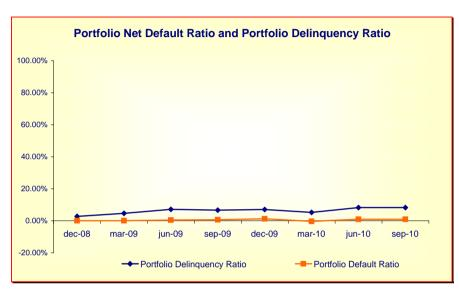
12. Portfolio Performance

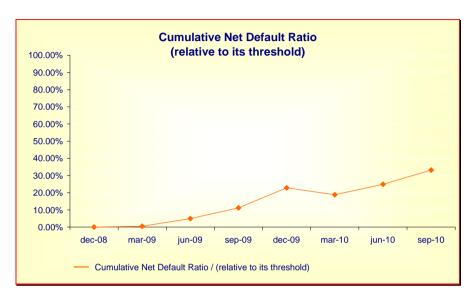
QUAR COLLECTIO	TERLY ON PERIOD	DEFAULT RATIOS (*)				DELINQUENCY RATIOS				CUMULA	Prepayment Ratio				
FROM	то	Pool 1	Pool 2	Pool 3	Pool 4	Total Portfolio	Pool 1	Pool 2	Pool 3	Pool 4	Total Portfolio	Total Portfolio	Cumulative Default Trigger Ratio	Breach of	
01/11/2008	02/12/2008	0.00%	0.00%	0.00%	0.00%	0.00%	1.57%	1.59%	4.31%	2.16%	2.71%	0.00%	10.00%	NO BREACH	0.04%
02/12/2008	03/03/2009	0.02%	0.05%	0.08%	0.00%	0.04%	5.51%	2.21%	6.81%	3.28%	4.60%	0.04%	10.00%	NO BREACH	0.30%
03/03/2009	02/06/2009	0.19%	0.17%	0.27%	1.07%	0.46%	7.85%	7.45%	7.68%	5.85%	7.13%	0.50%	10.00%	NO BREACH	0.73%
02/06/2009	02/09/2009	1.62%	0.89%	0.14%	0.65%	0.64%	7.42%	8.66%	5.03%	6.72%	6.61%	1.12%	10.00%	NO BREACH	0.98%
02/09/2009	02/12/2009	0.64%	1.02%	1.76%	0.82%	1.19%	7.24%	6.35%	7.42%	6.98%	7.04%	2.28%	10.00%	NO BREACH	0.18%
02/12/2009	02/03/2010	0.90%	0.63%	-1.08%	-0.94%	-0.42%	6.44%	6.33%	6.05%	2.69%	5.23%	1.88%	10.00%	NO BREACH	0.50%
02/03/2010	02/06/2010	0.27%	1.39%	0.19%	0.77%	0.63%	6.97%	6.72%	7.93%	8.40%	7.66%	2.49%	10.00%	NO BREACH	0.41%
02/06/2010	02/09/2010	1.25%	0.88%	0.26%	1.64%	0.88%	7.11%	8.16%	7.77%	9.63%	8.27%	3.32%	10.00%	NO BREACH	0.58%
							·								

^(*) Net of Recovey Amount

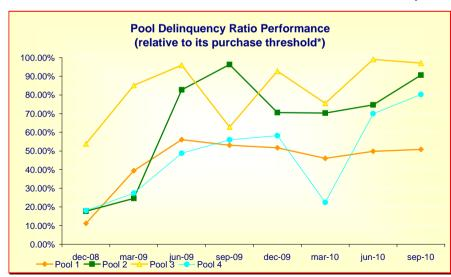
^(**) Net of cumulative recoveries

13. Graphs of the Portfolio Performance

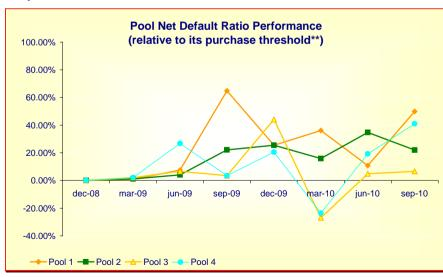




Pool purchase suspension







** Pool 1 = 2,5%; Pool 2 = 4%; Pool 3 = 4%; Pool 4 = 4%.

Prepared by Securitisation Services S.p.A.
Page 16

14. Collateral Portfolio (before purchase)

Amounto in Euro

																								Amounts in Euro
QUARTERLY COLLECTION PERIOD	OUTSTANDING PRINCIPAL INSTALMENTS			UNPAID PRINCIPAL INSTALMENTS			ACCRUED INTEREST		OUTSTANDING PRINCIPAL			COLLATERAL PORTFOLIO				DEFAULTING RECEIVABLES		TOTAL PORTFOLIO						
	Pool No. 1	Pool No. 2	Pool No. 3	Pool No. 4	Pool No. 1	Pool No. 2	Pool No. 3	Pool No. 4	Pool No. 1	Pool No. 2	Pool No. 3	Pool No. 4	Pool No. 1	Pool No. 2	Pool No. 3	Pool No. 4		Pool No. 1	Pool No. 2	Pool No. 3	Pool No. 4			
01/11/2008 02/12/2008	339,374,671.93	554,660,006.46	888,820,539.67	737,869,421.67	619,676.89	288,323.73	951,186.75	449,426.79	625,614.93	84,333.27	2,176,359.27	403,720.39	340,619,963.75	555,032,663.46	891,948,085.69	738,722,568.85	2,526,323,281.75	138,257.84	71,084.00	713,373.83	82,513.90			2,527,328,511.32
02/12/2008 03/03/2009	323,311,274.69	558,303,248.66	905,715,294.14	734,980,975.32	2,211,617.43	903,009.89	2,356,938.77	2,976,494.83	641,308.83	154,118.74	1,880,083.70	420,710.37	326,164,200.95	559,360,377.29	909,952,316.61	738,378,180.52	2,533,855,075.37	473,826.01	262,090.38	2,197,684.69	533,577.03		1,137,636.71	2,538,459,890.19
03/03/2009 02/06/2009	312,940,569.38	563,568,302.09	919,972,217.56	707,205,004.64	2,855,044.91	1,829,473.75	2,076,386.20	4,204,379.43	560,855.45	62,397.79	1,142,869.17	258,000.31	316,356,469.74	565,460,173.63	923,191,472.93	711,667,384.38	2,516,675,500.68	641,447.56	572,693.52	2,428,486.90	776,680.43		13,726,249.02	2,534,821,058.11
02/06/2009 02/09/2009	307,703,146.27	555,147,032.34	932,111,609.96	700,927,253.14	2,503,152.84	2,340,425.00	2,764,388.51	3,023,267.23	541,259.99	60,349.23	1,082,402.24	183,407.59	310,747,559.10	557,547,806.57	935,958,400.71	704,133,927.96	2,508,387,694.34	581,977.26	660,683.26	2,641,280.16	492,377.64	11,367,297.06	23,452,421.32	2,547,583,731.04
02/09/2009 02/12/2009	304,201,020.08	550,932,019.77	933,243,063.01	695,468,464.64	2,726,231.92	2,561,775.29	3,142,019.67	3,692,388.54	515,282.07	59,233.57	805,905.82	194,249.05	307,442,534.07	553,553,028.63	937,190,988.50	699,355,102.23	2,497,541,653.43	539,167.50	553,524.20	2,018,344.78	379,111.14	20,369,316.56	46,562,088.49	2,567,963,206.10
02/12/2009 02/03/2010	303,666,045.20	549,359,522.27	942,426,962.03	684,811,851.06	2,692,548.30	2,988,421.91	3,330,296.64	3,499,766.35	499,976.00	57,604.70	883,044.30	154,795.08	306,858,569.50	552,405,548.88	946,640,302.97	688,466,412.49	2,494,370,833.84	534,421.12	699,102.13	2,443,078.17	513,474.15	25,610,532.96	32,586,016.35	2,556,757,458.72
02/03/2010 02/06/2010	300,757,296.63	557,708,844.66	962,473,549.43	663,866,785.15	2,214,664.51	2,484,209.28	2,447,851.32	4,428,149.28	479,534.78	57,292.99	768,402.83	179,167.00	303,451,495.92	560,250,346.93	965,689,803.58	668,474,101.43	2,497,865,747.86	452,079.02	621,595.68	2,669,992.17	663,872.56	34,612,217.53	41,341,118.57	2,578,226,623.39
02/06/2010 02/09/2010	268,525,481.03	515,489,128.31	943,866,813.85	613,729,272.28	1,972,991.64	2,562,848.86	1,658,173.94	9,214,816.13	429,709.80	53,386.79	861,992.30	163,604.74	270,928,182.47	518,105,363.96	946,386,980.09	623,107,693.15	2,358,528,219.67	380,739.18	640,904.12	1,723,907.48	848,782.05	44,308,806.07	50,282,021.60	2,456,713,380.17

Prepared by Securitisation Services S.p.A.

15. Unpaid Principal Instalments by aging and Outstanding Principal Instalments by residual life

A) Unpaid Principal Instalments by aging

ARREARS (*)	0 - 30 days	31 - 60 days	61 - 90 days	91 - 120 days	121- 180 days	over 181 days	TOTAL
PRINCIPAL	3,676,925.01	3,676,925.01 4,679,242.13		874,285.27	1,476,957.77	2,236,875.49	15,408,830.57
INTEREST	INTEREST 940,882.52 914,907.18		567,461.15	408,031.22	953,602.08	- 190,551.32	3,594,332.83
TOTAL 4,617,807.53 5,594,1		5,594,149.31	3,032,006.05	1,282,316.49	2,430,559.85	2,046,324.17	19,003,163.40

^(*) In this table "arrears" include the Unpaid Principal Instalments and the Unpaid Interest Instalments

B) Outstanding Principal Instalments by residual life

		RESIDUAL LIFE											
BY STATUS OF CONTRACTS	Indeterminate	(0-1) month	(2-3) months	(4-6) months	(7-12) months	(2-5) years	more than 5 years	Total					
PERFORMING	711.75	35,603,564.05	67,031,319.11	104,419,864.02	212,356,810.66	1,138,593,024.20	599,114,816.38	2,157,120,110.17					
DELINQUENT	9,763.48	2,441,882.25	4,687,223.39	7,323,328.40	15,183,693.73	89,844,311.51	65,000,382.54	184,490,585.30					
TOTAL	TOTAL 38,045,446.30		71,718,542.50	111,743,192.42	227,540,504.39	1,228,437,335.71	664,115,198.92	2,341,610,695.47					

16. Bond Collateralisation

		NO.	TES			COLLATERAL		Amounts in Euro
QUAR COLLECTIO	TERLY ON PERIOD	Class A Series 2- Class B Series 2-2008 Notes 2-2008 Notes		Collateral Portfolio (before purchasing Subs. Portf. at the Interest Payment Date)	Cash not used to purchase Subsequent Portfolio (principal)	Subsequent Portfolio (purchased at the Interest Payment Date)	Debt Service Reserve Amount	Balance of Cash Reserve Account
01/11/2008			2,526,323,281.75	1,777.85	37,195,948.77	-		
02/12/2008	2/12/2008 03/03/2009 2,300,500,000.00 295,954,676.00		2,533,855,075.37	1,773.68	33,339,492.48	34,507,500.00		
03/03/2009	02/06/2009	2,300,500,000.00	295,954,676.00	2,516,675,500.68	115.60	47,341,042.93	34,507,500.00	247,000,000.00
02/06/2009	02/09/2009	2,300,500,000.00	295,954,676.00	2,508,387,694.34	1,520.52	51,376,333.06	34,507,500.00	247,000,000.00
02/09/2009	02/12/2009	2,300,500,000.00	295,954,676.00	2,497,541,653.43	107,957.28	48,425,631.03	34,507,500.00	247,000,000.00
02/12/2009	02/03/2010	2,300,500,000.00	295,954,676.00	2,494,370,833.84	0.04	67,508,876.21	34,507,500.00	247,000,000.00
02/03/2010	02/06/2010	2,239,018,677.40	295,954,676.00	2,497,865,747.86	-	-	34,507,500.00	246,877,445.11
02/06/2010	02/09/2010	2,094,754,322.40	295,954,676.00	2,358,528,219.67	-	-	33,585,280.16	237,867,390.87

^(*) Credited into the DSR Account on the relevant Interest Payment Date

17. Portfolio Description (after purchase)

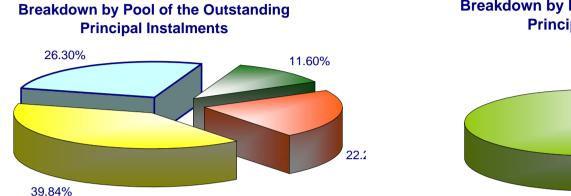
Breakdown of the Outstanding Principal Instalments:

Amounts in Euro

QUAR	TERLY			BY POOL				BY INDEX RATE			BY GEOGRA	PHICAL AREA	
	ECTION RIOD	Pool 1	Pool 2	Pool 3	Pool 4	Total	Fixed	Float	Total	Northern Italy	Central Italy	Southern Italy	Total
01/11/2008	02/12/2008	339,378,080.79	568,080,339.41	902,561,746.08	747,900,422.22	2,557,920,588.50	1,154,842,288.86	1,403,078,299.64	2,557,920,588.50	1,406,823,356.09	725,565,028.30	425,532,204.11	2,557,920,588.50
02/12/2008	03/03/2009	328,222,007.97	568,572,536.53	916,907,214.64	740,793,893.99	2,554,495,653.13	1,102,919,004.72	1,451,576,648.41	2,554,495,653.13	1,420,350,529.85	710,911,133.65	423,233,989.63	2,554,495,653.13
03/03/2009	02/06/2009	321,914,180.46	575,291,043.17	933,592,054.83	732,778,962.36	2,563,576,240.82	1,052,010,486.85	1,511,565,753.97	2,563,576,240.82	1,436,176,108.05	704,942,292.05	422,457,840.72	2,563,576,240.82
02/06/2009	02/09/2009	323,793,887.01	577,215,566.30	954,647,004.29	721,942,335.31	2,577,598,792.91	1,001,166,015.59	1,576,432,777.32	2,577,598,792.91	1,454,264,127.58	704,856,180.63	418,478,484.70	2,577,598,792.91
02/09/2009	02/12/2009	321,299,236.57	573,043,325.01	970,521,094.92	722,078,229.46	2,586,941,885.96	950,327,759.82	1,636,614,126.14	2,586,941,885.96	1,470,807,122.92	699,044,104.21	417,090,658.83	2,586,941,885.96
02/12/2009	02/03/2010	330,742,767.25	580,892,695.59	967,688,449.24	709,585,516.41	2,588,909,428.49	916,735,641.24	1,672,173,787.25	2,588,909,428.49	1,483,675,087.63	687,768,075.97	417,466,264.89	2,588,909,428.49
02/03/2010	02/06/2010	310,085,363.71	576,219,563.03	977,448,200.65	679,031,484.28	2,542,784,611.67	870,589,617.00	1,672,194,994.67	2,542,784,611.67	1,449,819,397.77	682,137,484.59	410,827,729.31	2,542,784,611.67
02/06/2010	02/09/2010	280,011,050.11	537,019,789.40	961,362,397.19	634,637,663.01	2,413,030,899.71	808,734,643.64	1,604,296,256.07	2,413,030,899.71	1,371,116,998.21	651,837,291.44	390,076,610.06	2,413,030,899.71

Prepared by Securitisation Services S.p.A. Page 20

17.a Portfolio description (after purchase)



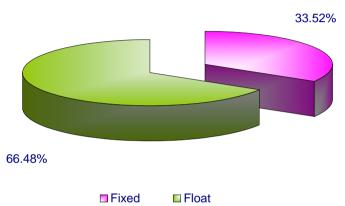
■ Pool 4

Pool 1

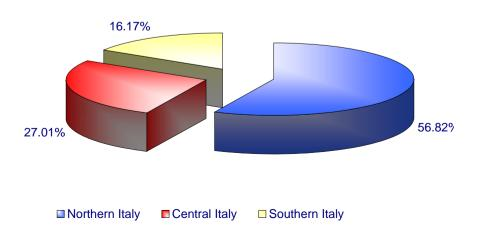
Pool 2

Pool 3

Breakdown by Index of the Outstanding Principal Instalments



Breakdown by Pool of the Outstanding Principal Instalments



Prepared by Securitisation Services S.p.A.